



## **STATE BUDGET THEMES**

FY 2018 Budgets

- Improving Structural Budget Balance
- Reserves/Rainy Day Fund Increases
- Trimming Spending some states still cutting; many still belt-tightening – flat funding
- Efficiency Efforts
- Reorganization/Consolidation of Services



7



# STATE BUDGET THEMES FY 2018 BUDGETS



#### **Elementary and Secondary Education**

- > Teachers' Salaries
- > Kindergarten/Early Learning
- > Funding Formula Re-examination



### **Workforce Development**

- > Career Pathways secondary and post-secondary
- Addressing "Skills gap"
- Adult upskilling
- > Free/Last Dollar post-secondary credential up to Associate's



### **Child Welfare Services**

- > Lowering caseloads
- > Foster care improvements and reform







# STATE BUDGET THEMES FY 2018 BUDGETS



#### Medicaid

- 31 "expansion" states state match 5% 2017, 6% 2018
- > Payment delivery change initiatives
- > Waiver population "slot" increases & home-based care emphasis



## **Pension Funding and Reforms**

- > Getting out the checkbook
- > New employee plans defined contribution/hybrid cash balance
- > Lower assumed investment rates of return



#### **Transportation**

- > Multi-year needs assessments pushing resource decisions
- > Area of largest percentage spending increases in last 2 years



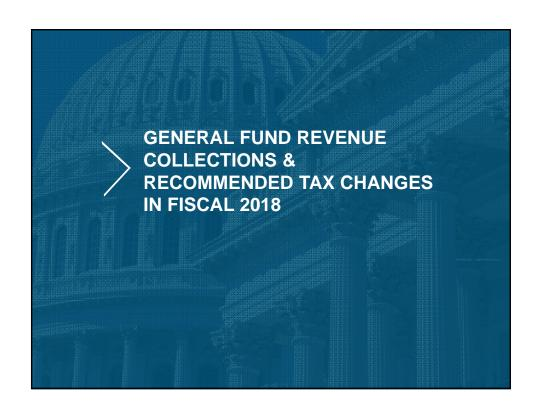
### **Opioids**

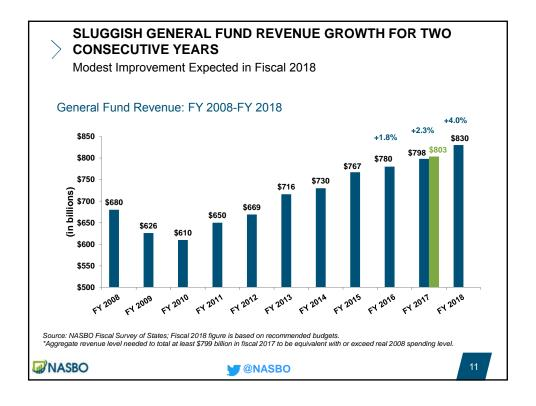
> Continued investment in substance abuse and life-saving efforts





ç







# **FY 2017 GENERAL FUND REVENUE UPDATE**

35 States Revised their Revenue Forecasts Downward

9 of 11 Eastern States

10 of 15 Southern States

11 of 11 Midwestern States

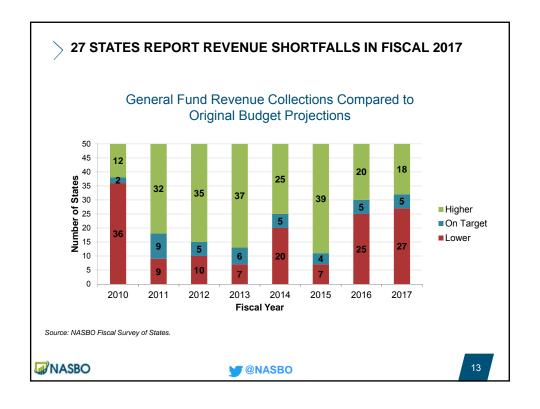
5 of 13 Western States

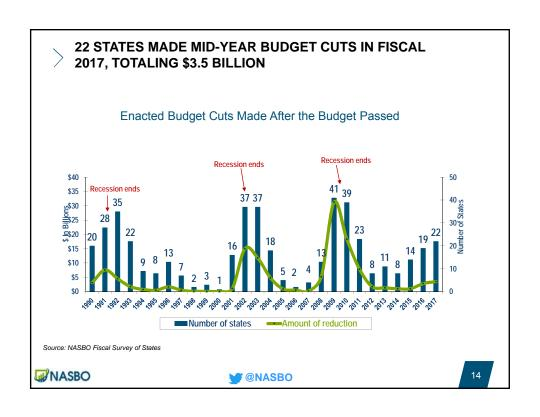
- Average Downward Revision of -2.0%
- Economic forecasts of GDP and income were rosier than what actually happened
- > 5 states with a -4% or more downward revision

#### 14 States Revised Forecasts Upward

> Average Upward Revision of +2.3%

**NASBO** 

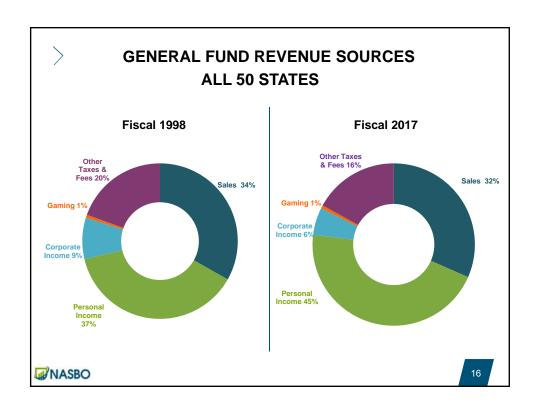


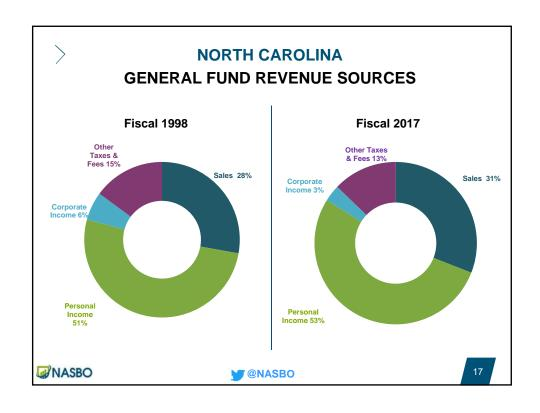


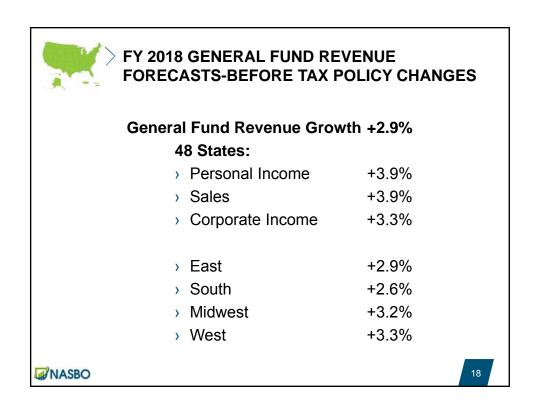
#### STATES ENACTED TAX AND FEE CHANGES THAT ADD \$9.9 **BILLION IN NEW REVENUE (\$5.7 BILLION GENERAL FUND)** # of States # of States Fiscal 2018 FY18 Change **Revenue Type Enacting** Enacting Net Change (General Fund Increases (\$ in millions) Only) Decreases -\$107 Sales Tax 11 +\$13 11 Personal Income 8 13 +\$4,114 +\$4,133 Tax Corporate Income 5 8 +\$545 +\$552 Tax Cigarette/Tobacco 2 3 +\$51 +\$51 Tax **Motor Fuel Tax** 8 +\$2,895 \$0 **Alcohol Tax** 2 1 +\$7 +\$7 Other Tax 10 +\$1,176 +\$1,009 Fees 2 14 +\$1,117 +\$56 **NET TOTAL** 21 +\$9,917 13 +\$5,700 Source: NASBO Fiscal Survey of States

**MASBO** 

**NASBO** 









## FY 2019 GENERAL FUND REVENUE FORECASTS - 17 States BEFORE TAX POLICY CHANGES

# General Fund Revenue Growth +3.8% 17 Biennial Budget States:

> Personal Income +4.7%

> Sales +4.0%

> Corporate Income +2.6%

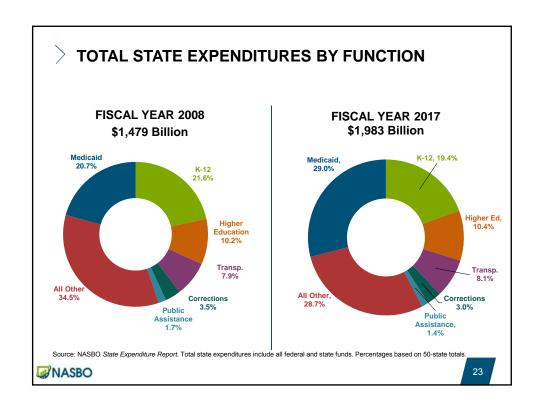


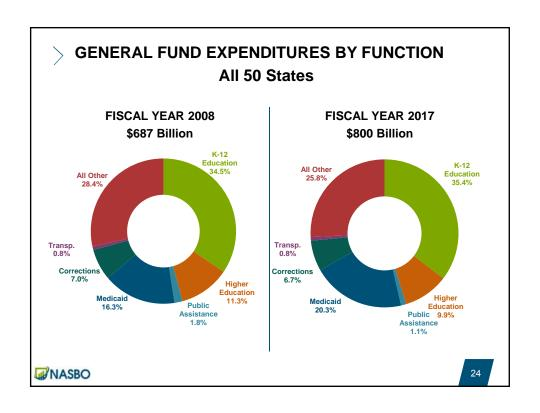
19

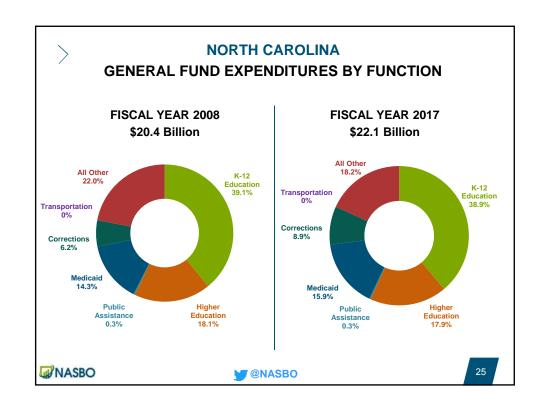
#### 2017 State Ratings & Outlooks - July 2017 Stable Stable Stable Stable AAA Stable Aa1 Aa3 Negative AA+ Negative Aa1 Stable Stable (Aa2) Stable (AA) Stable N/A Aa2(1) Stable (AAA) Stable N/A Aa1 Stable Stable N/A Aa2 Stable Stable AA+ Stable Aa1 Stable Stable (Aa1) Stable Stable АЗ Stable Stable Negative A1 Stable Stable Stable New Mexico Negative Negative N/A Aa1 Stable Stable Stable Stable AA+ Stable Stable AAA North Carolina Aaa Stable AAA Stable Stable Stable AAA Stable AAA Stable Stable AAA Stable AAA Stable orth Dakota (Aa1) Negative (AA+) Stable Aa1 Stable Stable AAA Stable Stable N/A BB-Stable Aa2 N/A Negative Stable Stable Stable (Aa1) Stable (AA+) Stable (AA+) Stable Aa3 Stable AA-Negative NM AA-Stable Negative Negative AA AAA Stable (AAA) Stable (AAA) Stable hode Island Aa2 Stable Stable Stable Stable (AAA) Stable (AAA) Stable Aaa Stable AA+ Stable Stable Stable (AA-) Negative Stable (AAA) Stable (AAA) Stable Stable Stable Negative (AA-) Stable Stable AAA Stable Negative Stable Stable (AAA) Stable AAA Stable Aa2 Stable AA Stable AA Stable Stable AAA Stable AAA Stable Aa1 Stable Stable AA+ Stable Stable AAA Stable AAA Stable Stable Aa1 Stable AA+ Positive AAA Stable Aa2 Stable Stable Negative Negative Negative AA Aa2 Positive AA Stable Stable N/A (AAA) Negative N/A tatings in parentheses are issuer credit ratings or implied General Obligation ratings. iote: Green shaded box indicates upgrade and red shaded box indicates downgrade since January 1, 2017. No general obligation, implied general obligation or equivalent issuer credit ratings. 1) Lease revenue and/or Certificate of Participation ("COP") rating. 2) Kroll Bond Rating Agency also assigns ratings to Comercticut (AA-vlatable), Wisconsin (AA/stable), New York (AA+/Stable) and New Jersey (A/Stable). estors Service, Standard & Poor's Ratings Services, Fitch Ratings, Kroll Bond Rating Agency; As of July 18, 2017 NASBO 20

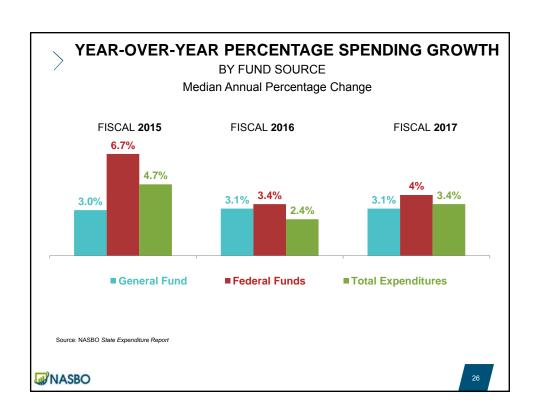
tate		oody's		S&P		itch	State		oody's		S&P		Fitch
labama	Aa1	Stable	AA	Stable	AA+	Stable	Missouri	Aaa	Stable	AAA	Stable	AAA	Stable
laska	Aa2	Negative	AA+	Negative	AA+	Negative	Montana	Aa1	Stable	AA	Stable	AA+	Stable
rizona	(Aa2)	Stable	(AA)	Stable	*	N/A	Nebraska	Aa2 <sup>(1)</sup>	Stable	(AAA)	Stable	*	N/A
rkansas	Aa1	Stable	AA	Stable	*	N/A	Nevada	Aa2	Stable	AA	Stable	AA+	Stable
alifornia	Aa3	Stable	AA-	Stable	AA-	Stable	New Hampshire	Aa1	Stable	AA	Stable	AA+	Stable
olorado	(Aa1)	Stable	(AA)	Stable	*	N/A	New Jersey <sup>(2)</sup>	A2	Negative	Α	Negative	Α	Stable
onnecticut <sup>(2)</sup>	Aa3	Negative	AA-	Stable	AA-	Stable	New Mexico	Aaa	CWN	AA+	Negative	*	N/A
С	Aa1	Stable	AA	Stable	AA	Stable	New York <sup>(2)</sup>	Aa1	Stable	AA+	Stable	AA+	Stable
elaware	Aaa	Stable	AAA	Stable	AAA	Stable	North Carolina	Aaa	Stable	AAA	Stable	AAA	Stable
lorida	Aa1	Stable	AAA	Stable	AAA	Stable	North Dakota	(Aa1)	Negative	(AA+)	Stable	*	N/A
eorgia	Aaa	Stable	AAA	Stable	AAA	Stable	Ohio	Aa1	Stable	AA+	Stable	AA+	Stable
uam	*	N/A	BB-	Stable	*	N/A	Oklahoma	Aa2	Negative	AA+	Negative	AA+	Negative
awaii	Aa1	Stable	AA+	Stable	AA	Stable	Oregon	Aa1	Stable	AA+	Stable	AA+	Stable
aho	(Aa1)	Stable	(AA+)	Stable	(AA+)	Stable	Pennsylvania	Aa3	Negative	AA-	Negative	AA-	Stable
nois	Baa2	Negative	BBB+	Negative	BBB+	CWN	Puerto Rico	Caa3	Negative	С	Negative	С	CWN
diana	(Aaa)	Stable	(AAA)	Stable	(AAA)	Stable	Rhode Island	Aa2	Stable	AA	Stable	AA	Stable
wa	(Aaa)	Stable	(AAA)	Stable	(AAA)	Stable	South Carolina	Aaa	Stable	AA+	Stable	AAA	Stable
ansas	(Aa2)	Negative	(AA-)	Stable	*	N/A	South Dakota	(Aaa)	Stable	(AAA)	Stable	(AAA)	Stable
entucky	(Aa2)	Stable	(A+)	Stable	(AA-)	Stable	Tennessee	Aaa	Stable	AAA	Stable	AAA	Stable
ouisiana	Aa3	Negative	AA	Negative	AA-	Stable	Texas	Aaa	Stable	(AAA)	Stable	AAA	Stable
aine	Aa2	Stable	AA	Stable	AA	Stable	Utah	Aaa	Stable	AAA	Stable	AAA	Stable
laryland	Aaa	Stable	AAA	Stable	AAA	Stable	Vermont	Aaa	Stable	AA+	Stable	AAA	Stable
assachusetts	Aa1	Stable	AA+	Negative	AA+	Stable	Virginia	Aaa	Stable	AAA	Stable	AAA	Stable
ichigan	Aa1	Stable	AA-	Stable	AA	Stable	Washington	Aa1	Stable	AA+	Stable	AA+	Stable
innesota	Aa1	Stable	AA+	Positive	AAA	Stable	West Virginia	Aa1	Negative	AA-	Stable	AA+	Stable
ississippi	Aa2	Stable	AA	Stable	AA	Stable	Wisconsin <sup>(2)</sup>	Aa2	Positive	AA	Stable	AA	Stable
Ratings in parenthes Note: Green shaded * No general obligati (1) Lease revenue an (2) Kroll Bond Rating CWN stands for Cred	box indicat on, implied d/or Certifi Agency als it Watch N	es upgrade and I general obliga icate of Particip o assigns rating egative	red shade tion or equ ation ("COI s to Conne	d box indicates ivalent issuer cr P") rating. cticut (AA-/stab	downgrade edit rating: le), Wiscon	since January s sin (AA/stable),	Wyoming  1, 2016.  New York (AA+/Stable) and I			(AAA)	Negative	*	N/A

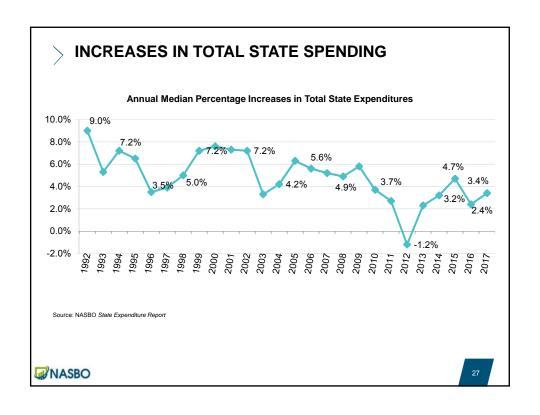


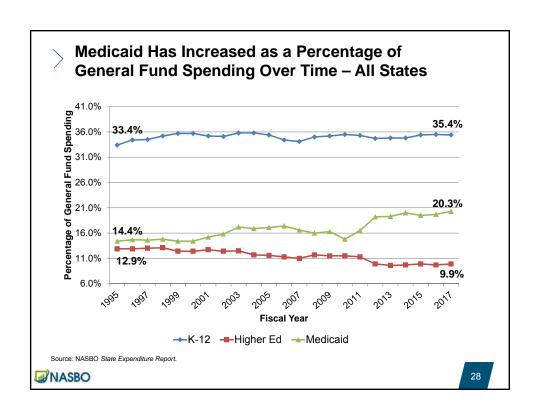


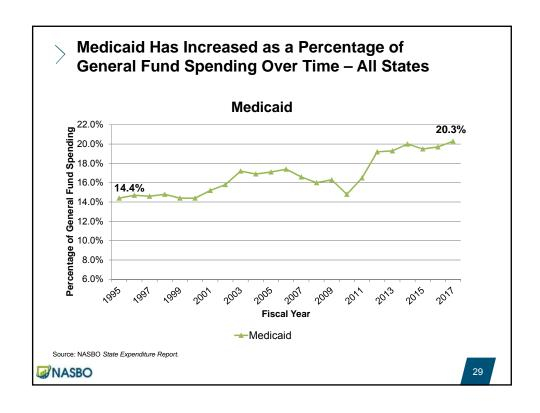


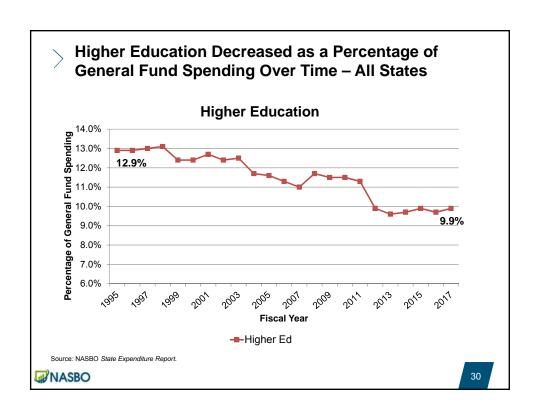


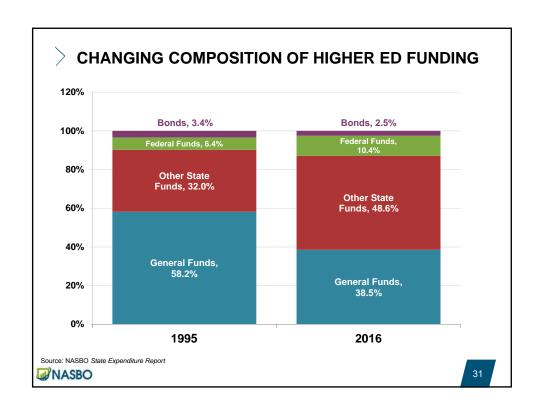


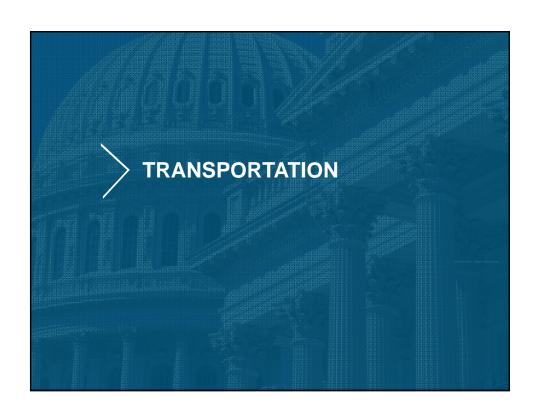


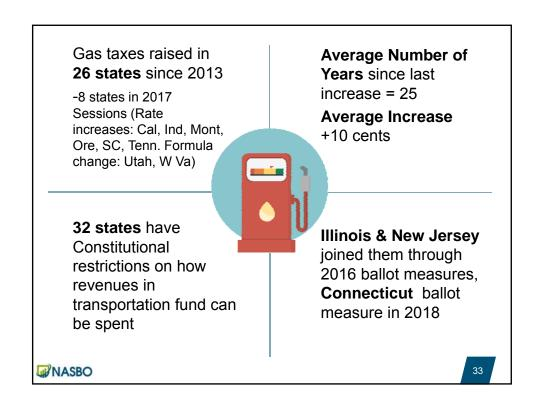


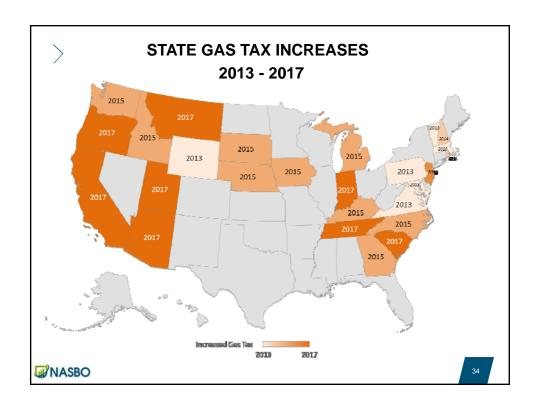












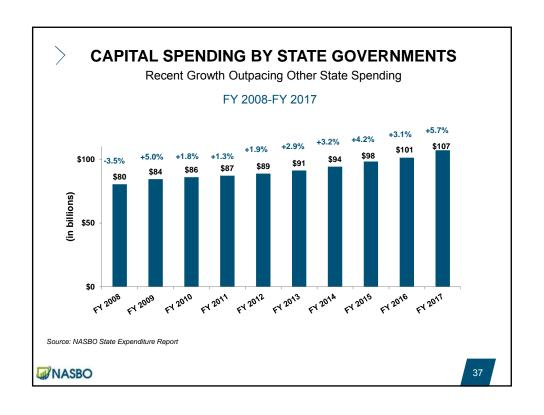


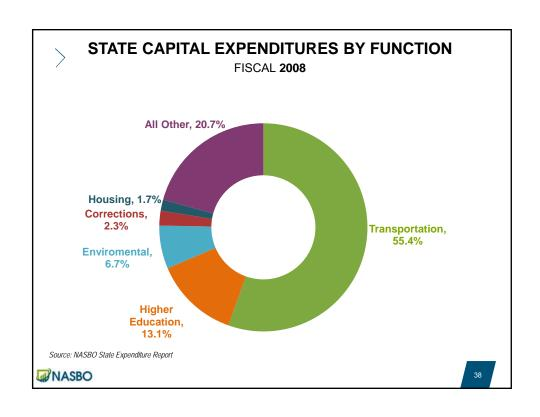
# TRANSPORTATION FUNDING – Other than Fuel Tax Increases – 2017 Sessions

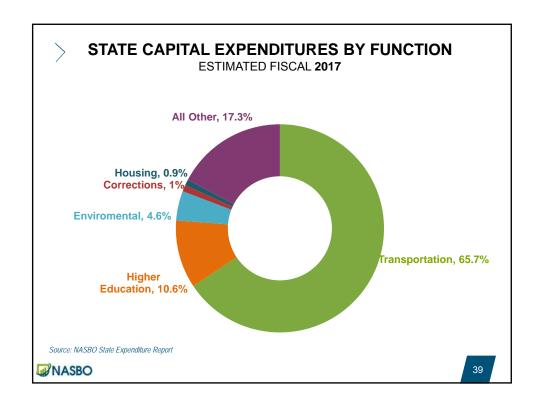
- Fees
- Increase in Vehicle Registration Fee: Mont, Ore, SC, Tenn, Utah
- New Electric Vehicle Fee: Cal, Ind, Minn, Mont, Okla, SC, W Va
- New Hybrid Vehicle Fee: Cal, Ind, Mont, Okla, SC, W Va
- New Transportation Improvement Fee: Cal (based on vehicle value), Ind, Mont (for vehicles > \$150,000)
- Truck Use/Weight Fee: SC, Wyo
- Vehicle Use/Sales Tax: Okla, Ore, SC, W Va
- Pay Back Past General Fund Transfers: Cal
- Divert Revenue Stream to Transp Fund: Minn
- Rental Car Charge: Tenn
- · Toll Authorization: Ind











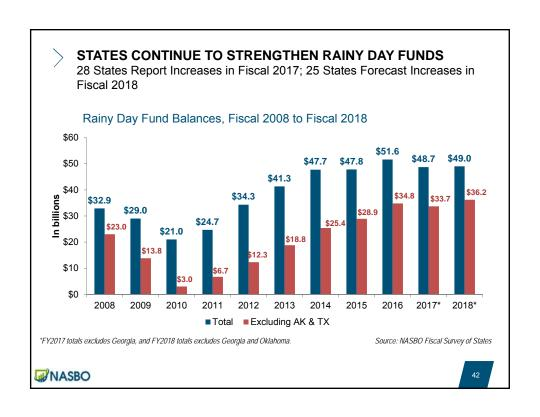


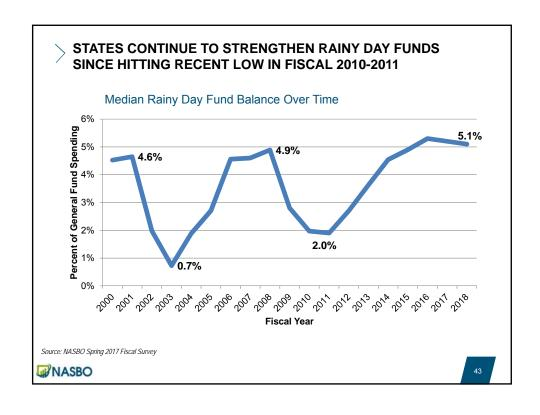
# FUNDING CAPITAL SPENDING IN STATES 1993-2017

- States' Own Funds = 63% over last 25 years
- Federal Funds = 37%
- Cash/Federal Funds = 70%
- Debt = 30%
- 62% of State "Pay as you go" for Transportation and Rising

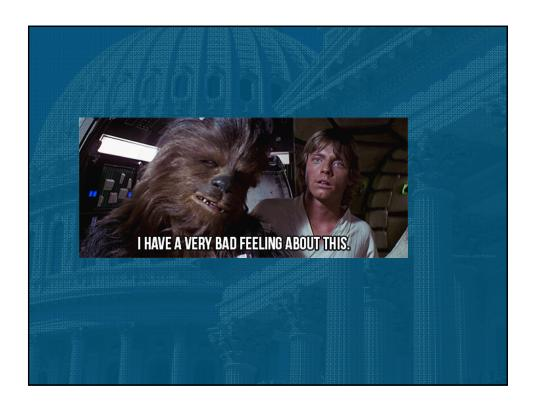
**NASBO** 













# FEDERAL UNCERTAINTY FOR STATES



The Affordable Care Act, especially Medicaid – Per capita caps, Expansion, Flexibility



Infrastructure

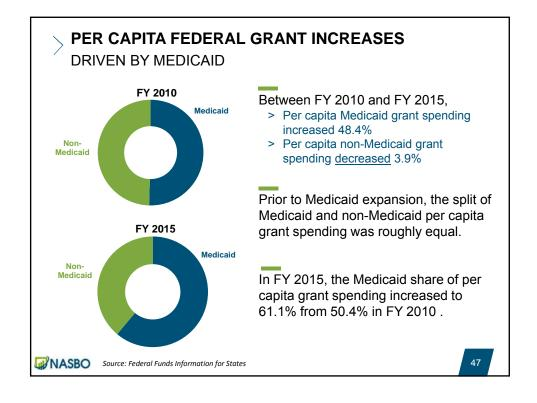
2

Tax Policy
Considerations —
personal & corporate tax,
state/local tax deductibility



The Fiscal 2018 Budget Continuing Resolution Budget Caps What will 2019 bring?

**NASBO** 





- Very Little Time to React in 2018 Sessions
- Uncertainty on the Real Impact Not Easy
- Most States tie to Federal Tax (Adjusted Gross Income or Taxable Income)
- Conformity Will be a New Word in Your Vocabulary

**NASBO** 



# **CHALLENGES: LONG TERM BEGINS NOW**

- Tighter Resources for Years
- Debt and Pension Liability
- Infrastructure
- Medicaid Changes
- Federal Tax Law Changes and Budget Cuts



