

Office of the State Controller

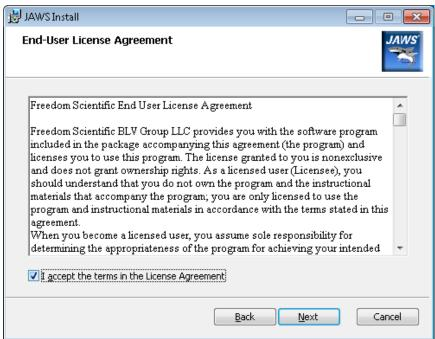
JAWS 15 Screen Reader Setup Procedures

The purpose of this document is to assist with the installation of the JAWS 15 Screen Reader software.

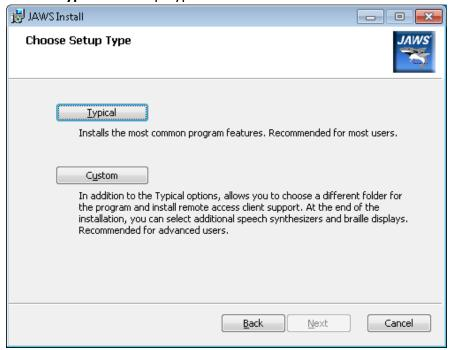
1. Choose Next to continue.



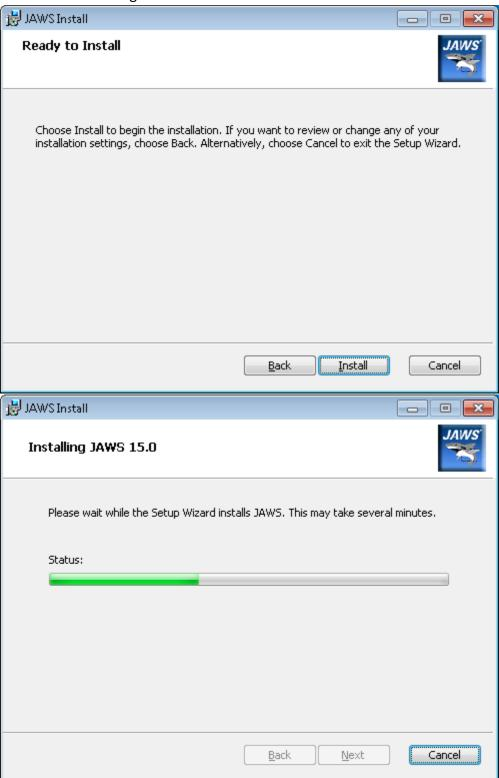
- 2. Check I accept the terms in the License Agreement after reading the End-User License Agreement.
- 3. Choose Next button.



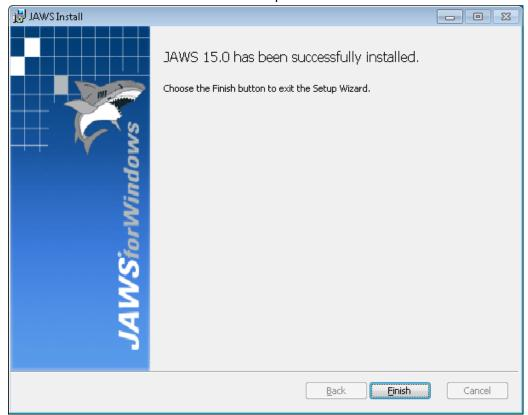
4. Choose **Typical** as Setup Type.



5. Choose **Install** to begin the installation.



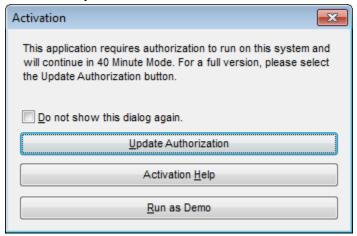
6. Choose the **Finish** button to exit the Setup Wizard.



7. Click OK.



8. Select the **Update Authorization** button.



9. JAWS 15 Setup is complete.