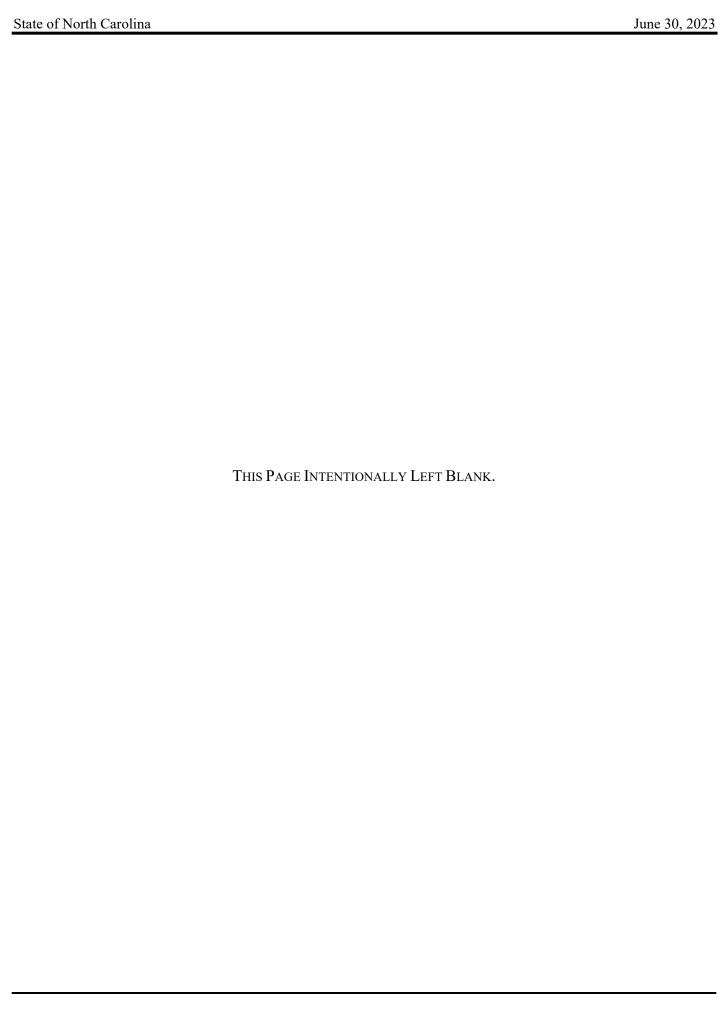



FIDUCIARY FUNDS





PRIVATE PURPOSE TRUST FUNDS

Private purpose trust funds account for and report resources held in trust in which the principal and income benefit individuals, private organizations, or other governments.

The following activities are included in the private purpose trust funds:

Deposits of Insurance Carriers Fund Administrative Office of the Courts Trust Fund

COMBINING STATEMENT OF FIDUCIARY NET POSITION PRIVATE PURPOSE TRUST FUNDS

June 30, 2023 *Exhibit F-1*

(Dollars In Thousands)

	of In Ca	posits surance ırriers -und	th	ninistrative Office of e Courts ust Fund	 Total
Assets					
Cash and cash equivalents Investments:	\$	85	\$	168,220	\$ 168,305
Certificates of deposit		-		41,830	41,830
Securities lending collateral		2		-	2
Sureties		860,096		-	 860,096
Total Assets		860,183		210,050	1,070,233
Liabilities					
Obligations under securities lending		2			 2
Net Position					
Restricted for:					
Individuals, organizations, and other governments		860,181		210,050	1,070,231
Total Net Position	\$	860,181	\$	210,050	\$ 1,070,231


COMBINING STATEMENT OF CHANGES IN FIDUCIARY NET POSITION PRIVATE PURPOSE TRUST FUNDS


For the Fiscal Year Ended June 30, 2023

Exhibit F-2

(Dollars In	Thousands)
-------------	------------

	of I	eposits nsurance Carriers Fund	th	ninistrative Office of e Courts ust Fund	Total		
Additions							
Contributions:							
Trustee deposits	\$	39,051	\$	174,319	\$	213,370	
Investment Income:							
Investment earnings		2		174		176	
Net investment income		2		174		176	
Total Additions		39,053		174,493		213,546	
Deductions							
Payments in accordance with trust arrangements		2,913		156,586		159,499	
Change in net position		36,140		17,907		54,047	
Net position — July 1		824,041		192,143		1,016,184	
Net position — June 30	\$	860,181	\$	210,050	\$	1,070,231	





CUSTODIAL FUNDS

Custodial funds account for and report resources held by the State in a purely custodial capacity for individuals, private organizations, or other governments.

The following activities are included in the custodial funds:

External Equity Index Investment Account
External Investment Pool
External Bond Index Investment Pool
Local Sales Tax Collections
Clerks of Court
Insurers in Receivership
Vehicle Property Tax Collections
Swain County Settlement
Local Fiscal Recovery
Departmental Funds

COMBINING STATEMENT OF FIDUCIARY NET POSITION CUSTODIAL FUNDS

June 30, 2023

(Dollars In Thousands)

	External Investment Pools and Investment Account									
	External Equity Index Investment Account			External Investment Pool	External Bond Index Investment Pool	Inv	otal External estment Pools ad Investment Account			
Assets	•			5.400	•		5.400			
Cash and cash equivalents	\$	-	\$	5,188	\$ -	\$	5,188			
Investments:										
Corporate bonds		-		-	-		-			
Corporate stocks		-		-	-		-			
Certificates of deposit		-		-	- 040 774		1 007 050			
State Treasurer investment pool		667,621		970,855	248,774		1,887,250			
Securities lending collateral Receivables:		198		17,346	-		17,544			
Taxes receivable										
Accounts receivable		-		-	-		-			
		-		-	-		-			
Intergovernmental receivable Interest receivable		-		3,967	-		3,967			
Due from other funds		_		3,907	_		3,907			
Sureties		_			_					
Capital assets-nondepreciable		_		_	_		_			
Total Assets	\$	667,819	\$	997,356	\$ 248,774	\$	1,913,949			
Liabilities										
Accounts payable and accrued liabilities:										
Accounts payable	\$	-	\$	617	\$ -	\$	617			
Intergovernmental payable		-		-	-		-			
Obligations under securities lending		198		17,346	-		17,544			
Deposits payable		-		-	-		-			
Funds held for others										
Total Liabilities	\$	198	\$	17,963	\$ -	\$	18,161			
Net Position										
Restricted for:										
Pool participants		-		979,393	248,774		1,228,167			
Individuals, organizations, and other governments		667,621					667,621			
Total Net Position	\$	667,621	\$	979,393	\$ 248,774	\$	1,895,788			

Exhibit F-3

						0	ther Custo	odia	l Funds								
Local Sales Tax Collections		Tax C			ırers in ivership	Pro	Vehicle operty Tax ollections		vain County settlement		Local Fiscal Recovery		Departmental Funds		Total Other Custodial Funds	To	tal Custodial Funds
\$	894,655	\$	220,240	\$	86,012	\$	116,140	\$	53,160	\$	\$ 442	\$	52,650	\$	1,423,299	\$	1,428,487
	-		_		20,083		-		_		-		-		20,083		20,083
	-		-		7		-		-		-		-		7		7
	-		-		-		-		-		-		400		400		400
	-		-		-		-		-		-		-		-		1,887,250
	-		-		-		2,048		-		8		402		2,458		20,002
	288,000		_		-		-		_		-		-		288,000		288,000
	-		430		69,512		-		-		-		392		70,334		70,334
	-		-		-		-		1		-		1		2		2
	-		-		222		266		151		1		25		665		4,632
	38,159		-		-		-		-		-		-		38,159		38,159
	-		25,594		-		-		-		-		-		25,594		25,594
	-		-		69		-		-		-		-		69		69
\$	1,220,814	\$	246,264	\$	175,905	\$	118,454	\$	53,312	\$	\$ 451	\$	53,870	\$	1,869,070	\$	3,783,019
\$		\$		\$	-	\$		\$	-	9	\$ -	\$	1,002	\$	•	\$	1,619
	1,220,814		5,069		-		116,192		-		-		321		1,342,396		1,342,396
	-		-		-		2,048		-		8		402		2,458		20,002
	-		-		-		-		-		-		275		275		275
_	- 4 000 044	_	50,353				-	_	-	_	-	_	1,427	_	51,780	_	51,780
\$	1,220,814	\$	55,422	\$		\$	118,240	\$		1	\$ 8	\$	3,427	\$	1,397,911	<u>\$</u>	1,416,072
																	1,228,167
	-		190,842		175,905		214		53,312		443		50,443		471,159		1,138,780
\$		\$	190,842	\$	175,905	\$	214	\$	53,312			\$	50,443	_		\$	2,366,947
Ψ_		Ψ_	130,042	Ψ	113,303	Ψ	214	Ψ	55,512	=	ψ 44 3	<u>Ψ</u>	50,443	Ψ	411,139	Ψ	2,300,347

COMBINING STATEMENT OF CHANGES IN FIDUCIARY NET POSITION CUSTODIAL FUNDS

For the Fiscal Year Ended June 30, 2023

(Dollars In Thousands)

	External Investment Pools and Investment Account								
	External Equity Index Investment Account		External Investment Pool			ernal Bond Investment Pool	Inve and	al External stment Pools Investment Account	
Additions									
Investment Income:									
Investment earnings (loss)	\$	85,816	\$	23,923	\$	(2,797)	\$	106,942	
Less investment expenses		(99)		(1,045)		(54)		(1,198)	
Net investment income (loss)		85,717		22,878		(2,851)		105,744	
Pool share transactions:									
Reinvestment of distributions		85,736		22,878		(2,822)		105,792	
Net share purchases/(redemptions)		118,254		(80,349)		56,051		93,956	
Net pool share transactions		203,990		(57,471)		53,229		199,748	
Property tax collections for local governments		-		-		-		-	
Sales and use tax collections for local governments		-		-		-		-	
Participant deposits		-		-		-		-	
Child support deposits		-		-		-		-	
Other additions:									
Sales and services		-		-		-		-	
Total Additions		289,707		(34,593)		50,378		305,492	
Deductions									
Distributions paid and payable		85,736		22,878		(2,822)		105,792	
Payments of property tax to local governments		-		-		-		-	
Payments of sales and use tax to local governments		-		-		-		-	
Payments in accordance with custodial arrangements		-		-		-		-	
Payments in accordance with child support agreements		-		-		-		-	
Payments of grants to local governments		-		-		-		-	
Payments of refunds to grantors		-		-		-		-	
Administrative expenses		-				-			
Total deductions		85,736		22,878		(2,822)		105,792	
Change in net position		203,971		(57,471)		53,200		199,700	
Net position — July 1, as restated (Note 23)		463,650		1,036,864		195,574		1,696,088	
Net position — June 30	\$	667,621	\$	979,393	\$	248,774	\$	1,895,788	

State of North Carolina

Exhibit F-4

			Other Cus	stodial Funds				_	
Local Sales Tax Collections	Clerks of Court			Swain County Settlement	Local Fiscal Recovery	Departmental Funds	Total Other Custodial Funds	Total Custodial Funds	
\$ -	\$ - -	\$ <u>-</u>	\$ 86 (86)	(5)	287 (13)	(18)	(122)	(1,320)	
				1,169	274	233	1,676	107,420	
-	- -	<u>-</u>	-	<u>-</u>			- -	105,792 93,956	
	-			·			-	199,748	
- 5,391,747 - -	- - 659,810 -	1,850 -	1,259,364 - - -	- - -	- - -	- 107,312 694,893		1,259,364 5,391,747 768,972 694,893	
5,391,747	659,810	1,850	1,259,364	1,169		802,466		8,422,172	
5,391,747	059,610	1,050	1,259,304	1,109		002,400	0,110,000	0,422,172	
-	-	-	- 1,259,122	-	-	-	- 1,259,122	105,792 1,259,122	
5,391,747	_	_	1,239,122	-	-		5,391,747	5,391,747	
-	684,987	16,104	_	-	-	104,154		805,245	
-	-	-	-	-	-	697,484		697,484	
-	-	-	-	-	343,228	-	343,228	343,228	
-	-	-	-	-	9,464	-	9,464	9,464	
		153,748				656		154,404	
5,391,747	684,987		1,259,122		352,692	802,294		8,766,486	
-	(25,177)		242	1,169	(352,418)	172	, ,	(344,314)	
	216,019		(28)	52,143	352,861	50,271	1,015,173	2,711,261	
\$ -	\$ 190,842	\$ 175,905	\$ 214	\$ 53,312	\$ 443	\$ 50,443	\$ 471,159	\$ 2,366,947	