

Interface

Functional Area: Human Resources

Sub Area: Organizational Management

Last Update:

02/25/13 3:53 PM

Display Organizational Structure in a Graphical Interface

PPOS_OLD

Publisher Information				
File Name				
r_OM_PPOS_OLD_Display Organizational Structure in a Graphical Interface				
Link 1				
Link 2				
Link 3				
Link 4				
Job Role				

Transaction	User Data		Description	
PPOS_OLD			Display Organizational Structure in a Graphical Interface	
Client	Language	Doc Type	Job Role	
		BPP		

Last changed on: 02/25/13 3:53 PM

File Name:

PPOSOLDDisplayOrganizationalStructurel nAGraphicalInterface.doc

Insert Job Role rows as necessary.

Version: Draft Release:

Master Document Page: 1 of 15



Interface

Functional Area: Human Resources

Sub Area: Organizational Management

<u>Trigger:</u>
There is a need to display the organizational structure in a simple view, either with or without staff assignments displayed.

Business Process Procedure Overview

This transaction provides a simple organizational hierarchy structure based on the organizational unit entered.

Tips and Tricks

None

Access Transaction:

Via Menu Path	SAP menu >> Human Resources >> Organizational Management >> Expert Mode >> Simple Maintenance >> PPOS_OLD - Display		
Via Transaction Code	PPOS_OLD		

Last changed on: 02/25/13 3:53 PM File Name:

PPOSOLDDisplayOrganizationalStructurel nAGraphicalInterface.doc

Version: Draft Release:

Master Document Page: 2 of 15



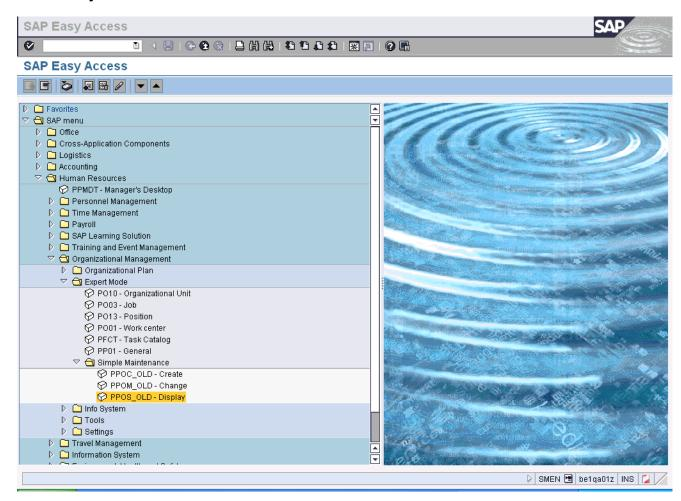
Interface

Functional Area: Human Resources

Sub Area: Organizational Management

Procedure:

SAP Easy Access



1. Update the following **required** and **optional** fields:

Field Name	Description	R/O/C	Values
Command	White alphanumeric box in upper left corner used to input transaction codes	R	Enter value in Command. Example: PPOS_OLD

Last changed on: 02/25/13 3:53 PM

File Name:

PPOSOLDDisplayOrganizationalStructurel nAGraphicalInterface.doc

Version: Draft Release:

Master Document Page: 3 of 15



Interface

Functional Area: Human Resources

Sub Area: Organizational Management

2. Click Enter button.

Last changed on: 02/25/13 3:53 PM

File Name:PPOSOLDDisplayOrganizationalStructurel nAGraphicalInterface.doc

Version: Draft Release:

Master Document Page: 4 of 15

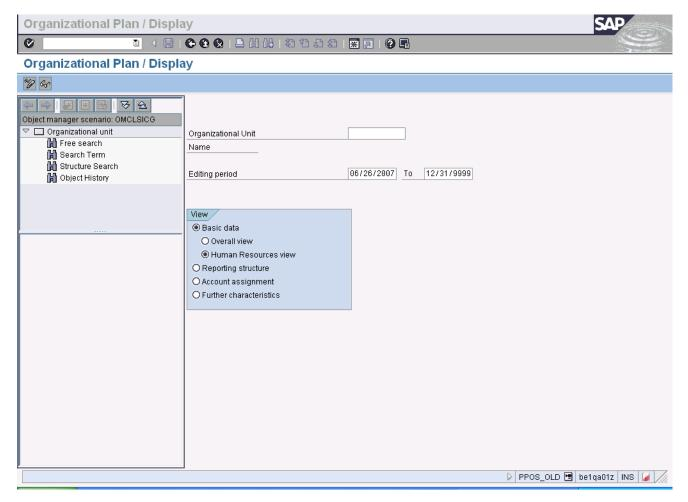


Interface

Functional Area: Human Resources

Sub Area: Organizational Management

Organizational Plan / Display



3. Update the following **required** and **optional** fields:

Field Name	Description	R/O/C	Values
Organizational Unit	Code identifying the organizational unit.	R	Enter value in Organizational Unit.
			Example: 10000009

- 4. Click Overall view Overall view radio button.
- 5. Click **Display** (Enter) which

Version: Draft Release:



Interface

Functional Area: Human Resources

Sub Area: Organizational Management

Last changed on: 02/25/13 3:53 PM File Name:

PPOSOLDDisplayOrganizationalStructurel nAGraphicalInterface.doc

Version: Draft Release:

Master Document Page: 6 of 15

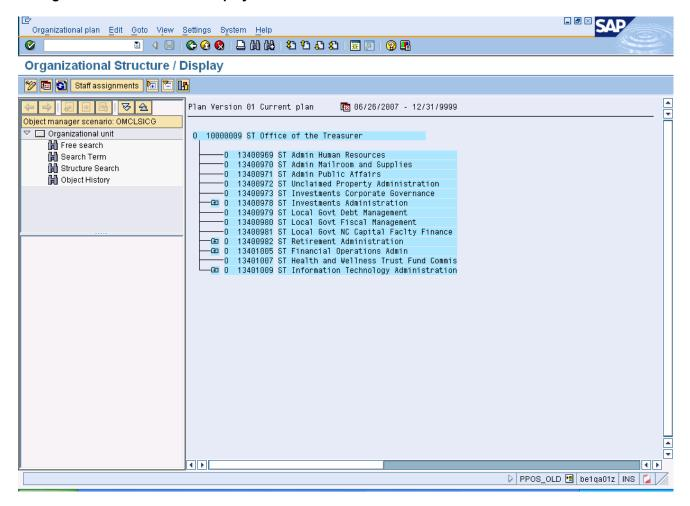


Interface

Functional Area: Human Resources

Sub Area: Organizational Management

Organizational Structure / Display



6. Click 🖽 0 13400978



Information: The organizational hierarchy structure is displayed. Use the **plus** signs or **minus** signs to open or shrink any hierarchy level that contains sub-levels.

Last changed on: 02/25/13 3:53 PM

File Name:

Version: Draft Release:

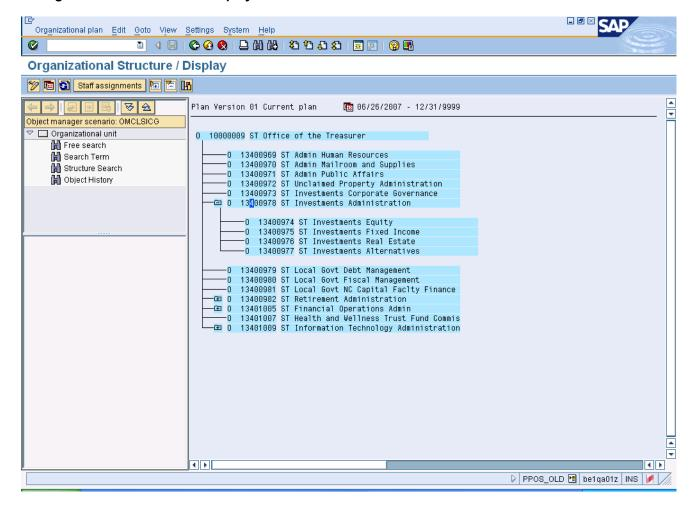


Interface

Functional Area: Human Resources

Sub Area: Organizational Management

Organizational Structure / Display



7. Click Staff assignments Staff assignments button



Information: By default this hierarchical view does not display staff assignments. Click the **Staff assignments** button to view staff assignments for the hierarchy displayed. This will enable the user to see the organizational structure with the underlying position and the employees in those positions.

Last changed on: 02/25/13 3:53 PM File Name:

PPOSOLDDisplayOrganizationalStructurel

nAGraphicalInterface.doc

Version: Draft Release:

Master Document Page: 8 of 15

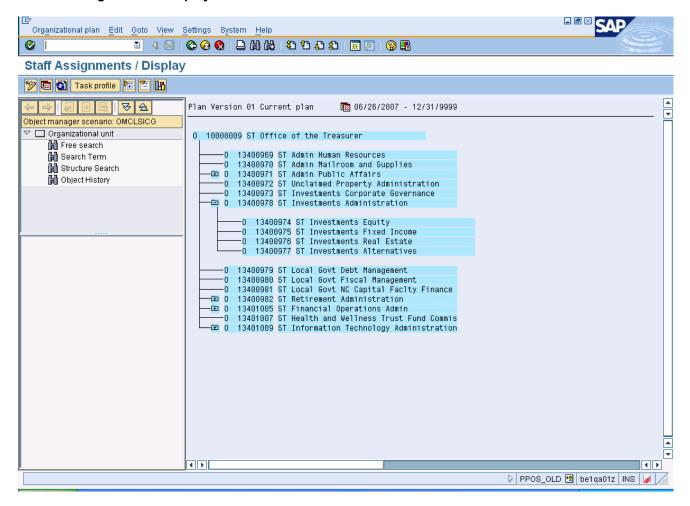


Interface

Functional Area: Human Resources

Sub Area: Organizational Management

Staff Assignments / Display



8. Click 🖽 0 13400971



Information: The organizational hierarchy structure with staffing assignments is displayed. Use the **plus** signs or **minus** signs to open or shrink any hierarchy level that contains sub-levels.

9. Click Structural Graphics (Shift+F8) button.

Last changed on: 02/25/13 3:53 PM

File Name: PPOSOLDDisplayOrganizationalStructurel

nAGraphicalInterface.doc

Version: Draft Release:

Master Document Page: 9 of 15



Interface

Functional Area: Human Resources

Sub Area: Organizational Management



Information: To view this hierarchical structure in a graphical format, click the **Structural Graphics** button.

Last changed on: 02/25/13 3:53 PM

File Name:

PPOSOLDDisplayOrganizationalStructurel nAGraphicalInterface.doc

Version: Draft Release:

Master Document Page: 10 of 15



Interface

Functional Area: Human Resources

Sub Area: Organizational Management

Staff assignments along organizational structure



10. Click button.



Information: Review this information as appropriate and click Cancel when complete to close the window.

Last changed on: 02/25/13 3:53 PM File Name:

PPOSOLDDisplayOrganizationalStructurel

nAGraphicalInterface.doc

Version: Draft Release:

Master Document Page: 11 of 15

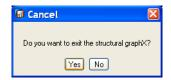


Interface

Functional Area: Human Resources

Sub Area: Organizational Management

Cancel



11. Click Yes Yes button.

Last changed on: 02/25/13 3:53 PM

File Name:PPOSOLDDisplayOrganizationalStructurel nAGraphicalInterface.doc

Version: Draft Release:

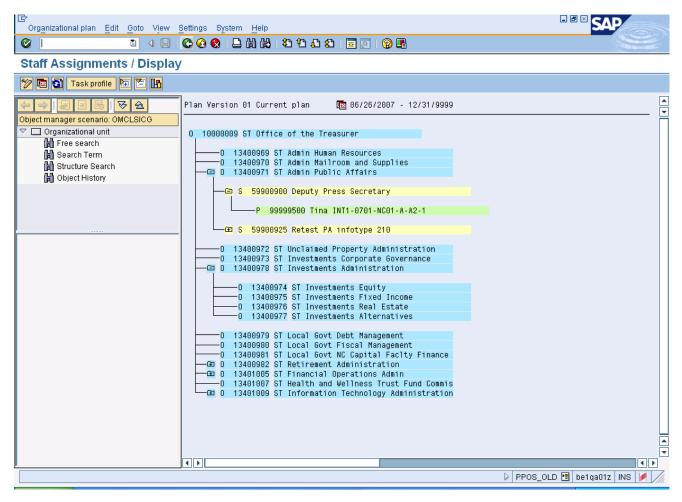


Interface

Functional Area: Human Resources

Sub Area: Organizational Management

Staff Assignments / Display



12. Click Back (F3) button.

Last changed on: 02/25/13 3:53 PM File Name:

PPOSOLDDisplayOrganizationalStructurel

nAGraphicalInterface.doc

Version: Draft Release:

Master Document Page: 13 of 15

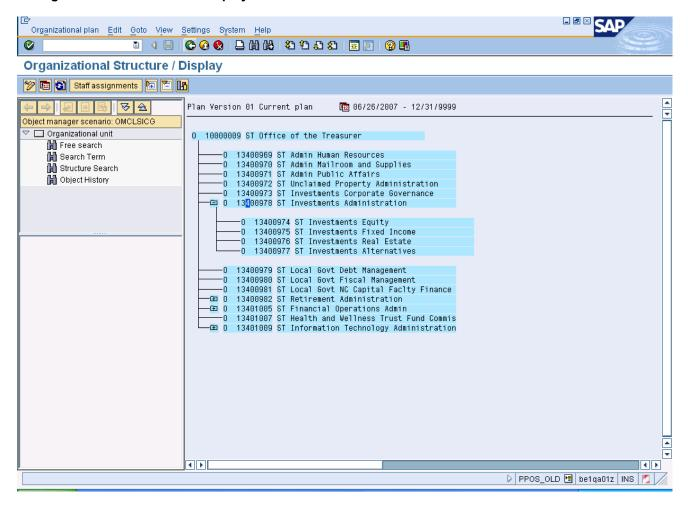


Interface

Functional Area: Human Resources

Sub Area: Organizational Management

Organizational Structure / Display



13. Click Back (F3) button.

Last changed on: 02/25/13 3:53 PM

File Name:

Version: Draft Release:

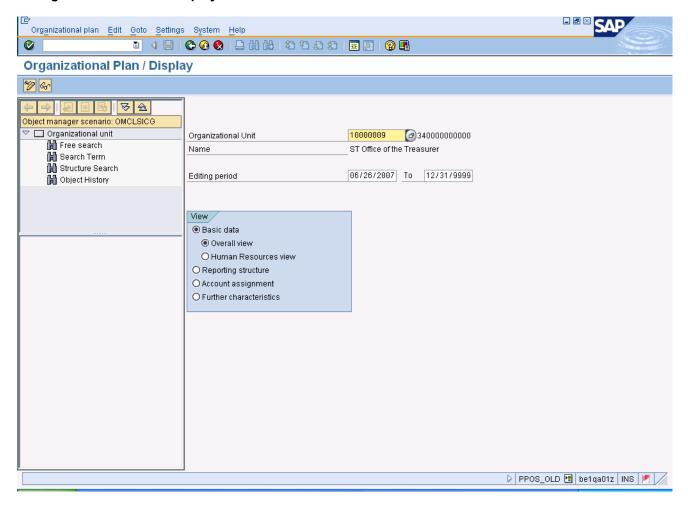


Interface

Functional Area: Human Resources

Sub Area: Organizational Management

Organizational Plan / Display



14. Click Back (F3) button.

15. The system task is complete.

Launch WEB HELP

Last changed on: 02/25/13 3:53 PM

File Name:

PPOSOLDDisplayOrganizationalStructurel nAGraphicalInterface.doc

Version: Draft Release:

Master Document Page: 15 of 15